

ITA246-GM-20C-EL | DATASHEET

Area scan camera 24.55MP, Sony IMX540, CMOS Global shutter, 1.2", Mono, 1 GigE, POE, C mount, with integrated liquid lens controller





















PATENT

KEY ADVANTAGES

MADE IN ITALY

Cameras designed and manufactured in Italy by Opto Engineering.

EASY INSTALLATION

Built-in liquid lens control: no external driver needed.

TOP QUALITY SERVICE

5 years warranty.

HIGH ROBUSTNESS

Aluminum body & steel lens mount, shock & vibration certified, wide temperature range.

MAXIMUM CONNECTIVITY

Isolated PoE supply, broad range of I/Os.

HIGH PROCESSING CAPABILITY

Large on-board image buffer, large FPGA.

EXCELLENT QUALITY/PRICE RATIO

The ITALA-G.EL series is a series of GigE Vision industrial cameras with integrated liquid lens control designed and built in Italy by Opto Engineering®.

KEY FEATURES























1 GIGE

12-24 VOLT POWER OVER 12-BIT DEPTH **ETHERNET**

BURST

PRESSION

TRIGGER MODE

DUAL **EXPOSURE**

SEOUENCER



















PRECISION TIME **PROTOCOL**

SCHEDULED ACTION COMMAND

REGION OF INTEREST

BINNING AND **DECIMATION**

CHUNK DATA LIQUID LENS AUTOFOCUS **CONTROLLER**

OPTO **ENCODER ISOLATED I/O**













API C

API C++

API C#

API Python

WINDOWS

LINUX



SPECIFICATIONS

Sensor Specification

Megapixel		24.55	
Resolution		5328 x 4608	
Sensor format		1.2"	
Sensor diagonal	(mm)	19.3	
Pixel size	(µm)	2.74	
Sensor model		IMX540	
Sensor type		CMOS	
Shutter		Global	
Chroma		Mono	

Connectivity

Connectivity		
Data connector		RJ45
Data interface		1 GigE
I/O connector		12-pin Hirose
I/O interface		2x opto-isolated input 1x opto-isolated output
Serial interface		no
Liquid lens controller		yes (EL-3-10, EL-16-40)
Enconder interface		yes, incremental
Power supply	(V)	12-24, PoE (IEEE 802.3af class 2)
Max power consumption ²	(W)	6

Camera Specification

· ·		
Filter		AR glass
Frame rate ¹	(fps)	4.8
Frame rate burst	(fps)	9.1
Exposure time		1.01 µs - 10 s
ADC resolution	(bit)	10/12
Dynamic range	(dB)	70.6
Gain range	(dB)	0-48
SNR	(dB)	39.8
Image buffer	(MB)	384
Image processing		Binning, decimation, ROI, gamma, black level, LUT, defective pixel correction
Pixel formats		Mono 8/ 10p/ 10Packed/ 12p/12Packed
Chunk data		yes
User sets		3
Timers/Counters		2/4
Synchronization		Free run, software trigger, hardware trigger, PTP (IEEE 1588)

Compliance

Standards		GigE Vision 2.2, GenlCam, GenTL
Client software		ITALA View or other GigE Vision 2.x software
Operating systems		64-bit Windows 10/11
Operating systems		Ubuntu 18.04/20.04/22.04
Shock and vibration		EN 60068-2-27
		EN 60068-2-6
		EN 60068-2-64
Warranty	(years)	5

Mechanical Specifications

Mount		С
Dimensions	(mm)	40.5 x 40.5 x 51.2
Clamping system		16x M3 threaded holes (on all sides)
Mass	(g)	142

Environment

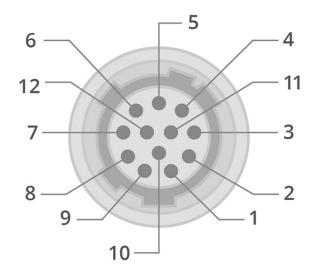
Operating temperature ³	(°C)	-25 - +65
Storage temperature ⁴	(°C)	-10 - +60
Operating relative humidity	(%)	20-80, non condensing
IP rating		IP30

- ¹ Color-model's fps are calculated using BayerRG8 pixel format
- ² Measured with 24V power supply and liquid lens connected to the camera
- ³ Case temperature, measured on the front part of the camera body

⁴ Ambient temperature

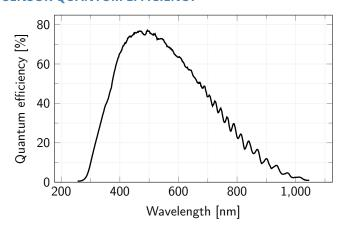


HIROSE PINOUT

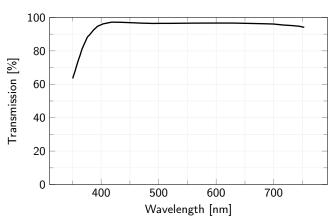


Pin	Signal
1	GND
2	+VIN
3	Lens -
4	Opto IN 0
5	Lens +
6	Opto OUT 0
7	Opto REF GND
8	Lens SCL
9	Lens SDA
10	Opto REF V+
11	Opto IN 1
12	Lens +3.3V

SENSOR QUANTUM EFFICIENCY



FILTERS TRANSMISSION



RECOMMENDED ACCESSORIES

Opto-Engineering ${\bf @}$ suggests the following accessories to power the camera:

- **RT-A72-0418-05**, Ethernet cable, CAT6A, industrial level, high flexible cable with screw, 5 m
- RT-A65-7105-05, I/O cable, side 1 HIROSE 12 pin, side 2 cable end, 5 m
- RT-POE15M-1AFE-R, 15.4W Single Port Power-over-Ethernet IEEE802.3af Power Injector

COMPATIBLE PRODUCTS

Full list of compatible products available here.



A wide selection of innovative machine vision components.